


High-quality micro concrete roof tiles for every type of project.



Why choose McCann concrete roofing tiles?

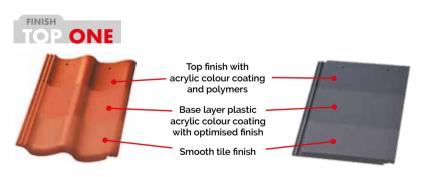
An energy conscious production process as well as a recycling concept, enhances our contribution towards a clean environment. Nelskamp concrete tiles are produced according to DIN EN 490/491 and DIN18338. The deep side-interlock provides optimal protection against wind-driven rain, snow and dust particles.

One of three large concrete roof tile factories in Germany



Their popularity is not simply due to their quality and "pore free" edges, but also the variety of colours and profiles available when choosing a concrete roof tile. They are the preferred choice for the discerning specifier, with use on a considerable amount of properties across the UK. Our range of concrete roof tiles are specially crafted and engineered by Nelskamp, a leading German manufacturer with six modern production facilities strategically positioned across the country. Nelskamp roof tiles are recognised for their use of high quality robust materials and proven manufacturing techniques. With the most modern production facilities and special preparation treatments, they ensure consistency and long lasting quality.

ECO friendly protective finish



As part of the continuous development and production process, we have developed the Top One Finish. McCann Eco-friendly Top-One surface finish comes as standard on the full concrete tile range. It offers a roof tile with micro concrete surface technology giving clean, ultra-smooth finish, acrylic colour coating and polymers sealing the tile giving "pore free" edges. Its high-quality and workmanship set new standards for concrete roof tiles. All our concrete roof tiles are guaranteed for 30 years, so whatever style and finish you choose, you have complete peace of mind.

Whether looking to replace your existing roof tiles or in search of a beautiful option for a new build, our range is certain to offer you the perfect solution, with each tile carefully crafted to match various building types and environments.

Manufacturing Standards

European manufacturing partners Nelskamp fully comply with the requirements of BS EN 1304; the European Standard for concrete tiles & fittings and are manufactured under a Quality Management system certified to comply with ISO 9001.

30 Year Guarantee

Nelskamp roof tiles are covered by a comprehensive 30-year guarantee of durability provided that they have been installed in accordance with BS 5534 & BS 8000-6.





Every effort has been made to ensure reasonable accuracy of all products shown in this brochure. The product colours shown in this publication can vary due to the limitations of the production process. With this in mind, we advise all customers to view a sample of the actual product. McCann and its manufacturer's is continually innovating and improving their products and services. Therefore, we reserve the right to change product specifications without notice. All products are subject to availability and the company's standard conditions of sale. **July 2023**




concrete tile for every type of project.



At first glance, some customers think that our McCann *Planum concrete tiles are part of our clay roof tile collection, as the surface and edges are so smooth and well finished! Available in six different colours and with a wide range of fittings. Laid broken bonded, featuring a thin leading edge and covering capacity of 9.8 tiles per m² with a minimum roof pitch of 15°. Nelskamp's micro concrete technology makes them a robust roof tile with minimal breakage. The ultra smooth finish and clean 'pore free' edges ensures all completed roofs look superb, making them the perfect choice for a very cost effective roof.

The *Planum Concrete range available in 6 colours

Cayenne Red (401)











- ► Eco Friendly Top One Finish ► Ultra Smooth finish ► Min. roof pitch 15°
- ► Only 9.8 tiles per m² ► Clean, Smooth 'Pore Free' Edges

Manufactured to comply with the performance standards of EN490/491 and DIN Plus.

*As per European trademark Nr.7287956, filed on 2nd October 2008, the Trademark PLANUM belongs to La Escandella. It is Dachziegelwerke Nelskamp as authorized licensee of the owner allowed to use the mark PLANUM for its concrete product.







*Planum Concrete flat tile technical details

ONE

Length:			420mm
Width:			332mm
Gauge:			310 - 340mm
Headlap (min):	80mm (22.5° +).	100mm (17.5°+).	110mm (15°+)
Cover width (mm):			300mm ± 2.0
Minimum roof pitch*:			15°
Number of tiles per m²	(min):		9.8
Weight per tile:			5.0 kg
Weigth per m² (min):			50 kg
Battens per m² (min):			3 - 3.2
Batten size (mm):			50 x 25
Fixings clips:		Eave	s and tile clips
Nails - ring shank aluminium alloy:		45 x 3.35mm	
Discount Nation Floring and American		La callina	

Low Pitch Roof Specification 17° - 15°

- · Lay Planum tiles broken bond.
- · Use appropriate air and vapour permeable underlay, which does not require roof ventilation, such as Proctor's Roofshield
- · Lay the roof underlay to the manufacturer's instructions.
- · Maximum rafter length 7.5m.
- All tiles to be clipped with McCann purpose made tile clips, reference 409/202. Do not nail the tiles at 17' and below.
- Roof perimeters including, abutments and around roof windows must be securely fixed to BS 5534.

*Planum special roof tiles & accessories see page 7





concrete tile for every type of project.

The 'Planum Duo Concrete with its mock bond feature.

Our 'Planum Duo Concrete tiles like the 'Planum concrete, are also available in six different colours and with a wide range of fittings. Its thin leading edge and a covering capacity of just 9.8 tiles per m² with a minimum roof pitch of 15° makes installation easy and economical. Laid broken bonded the Duo gives a realistic appearance of a smaller format roof tile while providing all the advantages of a large format concrete tile. The 'Planum Duo concrete establishes a new standard for flat tiles, which everyone from architects to roofers will appreciate. It has an ultra smooth flat finish and clean 'pore free' edges make the finished roof look stunning.

The *Planum Duo Concrete range available in 6 colours



Dark Brown (404)









Eco Friendly Top One Finish
 Ultra Smooth finish
 Min. roof pitch 15°
 Only 9.8 tiles per m²
 Clean, Smooth 'Pore Free' Edges

Manufactured to comply with the performance standards of EN490/491 and DIN Plus.

*As per European trademark Nr,7287956, filed on 2nd October 2008, the Trademark PLANUM belongs to La Escandella. It is Dachziegelwerke Nelskamp as authorized licensee of the owner allowed to use the mark PLANUM for its concrete product.







*Planum Duo Concrete flat tile technical details

ONE

Length:			420mm
Width:			332mm
Gauge:			320 - 340mm
Headlap (min):	80mm (22.5° +).	100mm (17.5°+).	110mm (15°+).
Cover width (mm):			300mm ± 2.0
Minimum roof pitch*:			15°
Number of tiles per m ²	(min):		9.8
Weight per tile:			5.0 kg
Weigth per m² (min):			50 kg
Battens per m² (min):			3 - 3.2
Batten size (mm):			50 x 25
Fixings clips:		Eave	s and tile clips
Nails - ring shank alumi	nium alloy:		45 x 3.35mm
Please Note: Fixing specs may vi	ary due to roof pitch and	location	

Low Pitch Roof Specification 17° - 15°

- · Lay Planum Duo tiles broken bond.
- · Headlap minimum 110mm.
- Use appropriate air and vapour permeable underlay, which does not require roof ventilation, such as Proctor's Roofshield.
- · Lay the roof underlay to the manufacturer's instructions
- Maximum rafter length 7.5m.
- All tiles to be clipped with McCann purpose made tile clips, reference 409/202. Do not nail the tiles at 17 and below.
- Roof perimeters including, abutments and around roof windows must be securely fixed to BS 5534.

*Planum Duo special roof tiles & accessories see page 7



The Double **Pantile** concrete tile

A high-quality concrete tile



The Double Pantile is a large format tile with a double 'S' shaped profile.

An interlocking double pantile is one of the most popular and economical roof coverings. Available in six colours, with its flowing 'S' shape design, perfectly enhanced by the rounded trimmed edge to complement the finished roof. With a covering capacity of just 9.7 tiles per m² and a large selection of fittings and accessories, it can perform down to pitches as low as 15°. The Crest Nelskamp Double Pantile is the perfect choice for a very economical and attractive roof.

The Double Pantile range available in 6 colours













Dark Brown (04)



- Superior Quality Double Pantile Micro Concrete Surface Technology
- ► Eco Friendly Top One Finish ► Cleaner, Smooth Round Trimmed Edges
- ▶ Only 9.7 tiles per m² ▶ Range of Colours & Quality Fittings

Manufactured to comply with the performance standards of EN490/491 and DIN Plus







Double Pantile technical details

Length:			420mm
Width:			
wiatri.			332mm
Gauge:			310 - 345mm
Headlap (min):	75mm (22.5° +).	100mm (17.5°+).	110mm (15°+)
Cover width (mm):			300mm ± 2.0
Minimum roof pitch*:		15° @100mm headlap	
Number of tiles per m² (min):		9.7
Weight per tile:		4.4 kg	
Weigth per m² (min):		44 kg	
Battens per m² (min): 3 -		3 - 3.2	
Batten size (mm): 50 x 25 - 600mm cent		omm centres	
Fixings clips:		Eave	s and tile clips
Nails - ring shank aluminium alloy: 45 ×		45 x 3.35mm	
Discount Nation Flation and a second		La a attaca	

Low Pitch Roof Specification 17° - 15°

- · Lay Double Pantile straight bond
- · Headlap minimum 110mm.
- Use appropriate air and vapour permeable underlay, which does not require roof ventilation, such as Proctor's Roofshield
- · Lay the roof underlay to the manufacturer's instructions
- Maximum rafter length 7.5m.
- · All tiles to be clipped with McCann purpose made tile clips reference 409/002. Do not nail the tiles at 17° and below
- Roof perimeters including, abutments and around roof windows must be securely fixed to BS 5534

Double Pantile special roof tiles & accessories see page 7



The Double Roman concrete tile

A long established Roman design popular in most regions, ideal for any



The Double Roman is superbly crafted with its classic, timeless shape, and the design is perfectly enhanced by the rounded trimmed edge to complement the finished roof. With a covering capacity of just 9.7 tiles per m², it makes the Double Roman the perfect choice for a very economical and attractive roof. These tiles are a popular choice, being an attractive stylish roof tile offering fantastic protection against the elements, as well as long lasting and cost effective.

The Double Roman range available in 6 colours

















- ► Eco Friendly Top One Finish ► Cleaner, Smooth Round Trimmed Edges
- ▶ Only 9.7 tiles per m² ► Range of Colours & Quality Fittings

Manufactured to comply with the performance standards of EN490/491 and DIN Plus







Double Roman technical details

Length:			420mm
Width:			332mm
Gauge:			310 - 345mm
Headlap (min):	75mm (22.5° +).	100mm (17.5°+).	110mm (15°+)
Cover width (mm):			300mm ± 2.0
Minimum roof pitch*:		15° @100	omm headlap
Number of tiles per m ²	(min):		9.7
Weight per tile:			4.4 kg
Weigth per m² (min):			44 kg
Battens per m² (min):			3 - 3.2
Batten size (mm):		50 x 25 - 60	omm centres
Fixings clips:		Eaves	and tile clips
Nails - ring shank aluminium alloy:			45 × 3.35mm

ONE

Low Pitch Roof Specification 17°-15°

- · Lay Double Roman straight bond.
- · Headlap minimum 110mm.
- · Use appropriate air and vapour permeable underlay, which does not require roof ventilation, such as Proctor's Roofshield
- · Lay the roof underlay to the manufacturer's instructions
- · Maximum rafter length 7.5m.
- All tiles to be clipped with McCann purpose made tile clips, reference 409/001. Do not nail the tiles at 17° and below.
- Roof perimeters including, abutments and around roof windows must be securely fixed to BS 5534

Double Roman special roof tiles & accessories see page 7



Roof fittings & accessories

**Planum Concrete & Duo (Mansard tiles are made to order)

Standard Tile

Length: ~ 420 mm Width: ~ 332 mm Variable Gauge: ~ 312 - 340 mm* Covering Width: ~ 300 mm Weight: ~ 5 kg Coverage: ~ 9.8 per m²

 Double Roll (left hand verge finishing tile)

 Length: ~ 420 mm
 Variable Gauge: ~ 312 - 340 mm*

 Width: ~ 330 mm
 Covering Width: ~ 330 mm

 Weight: ~ 5.7 kg

Weight: ~ 3 kg

Half tile (right hand only) Length: ~ 420 mm Variable Gauge: ~ 312 - 340 mm*
Width: ~ 182 mm Covering Width: ~ 150 mm Weight: ~ 2.5 kg

Left Hand Cloaked Verge Length: ~ 420 mm Head Lap: ~ 90 to 110 mm Width: ~ 332 mm Covering Width: ~ 302 mm Weight: ~ 7.0 kg

Right Hand Cloaked Verge Length: ~ 420 mm Head Lap: ~ 90 to 110 mm Width: ~ 332 mm Covering Width: ~ 270 mm

Weight: ~ 7.1 kg Half Left Hand Cloaked Verge

Length: ~ 420 mm Head Lap: ~ 90 to 110 mm Width: ~ 182 mm Covering Width: ~ 152 mm Weight: ~ 4.4 kg

Half Right Hand Cloaked Verge

Length: ~ 420 mm Head Lap: ~ 90 to 110 mm Width: ~ 182 mm Covering Width: ~ 120 mm Weight: ~ 4.4 kg

External Mansard Tile

Width ~ 332 mm. Covering Width ~ 300 mm Lengths / covering length> is custom made.

Half External Mansard Tile

Width ~ 182 mm. Covering Width ~ 150 mm Lengths / covering length> is custom made.

External Mansard Tile Left Hand Cloaked Verge Head lap 90 to 110 mm.

Width ~ 332 mm. Covering Width ~ 302 mm Lengths / covering length> is made to measure

External Mansard Tile Right Hand Cloaked Verge

Head lan 90 to 110 mm. Width ~ 332 mm. Covering Width ~ 270 mm Lengths / covering length> is made to measu

Internal Mansard Tile

Width ~ 332 mm. Covering Width ~ 300 mm Lengths / covering length> is custom made.

Half Internal Mansard Tile Width ~ 182 mm. Covering Width ~ 150 mm Lengths / covering length> is custom made.

Internal Mansard Tile Left Hand Cloaked Verge

Head lap 90 to 110 mm. Width ~ 332 mm. Covering Width ~ 302 mm Lengths / covering length> is made to measure.

Internal Mansard Tile Right Hand Cloaked Verge

Head lap 90 to 110 mm. Width ~ 332 mm. Covering Width ~ 270 mm Lengths / covering length> is made to measure.

Ridge, Tile Clips and Fixings

Tapered Ridge Clip

Type 470/77. Available for Tapered Ridge Tile

Universal Eave Clip **Planum Concrete and Duo

Double Roman & Double Pantile Ref: 436a

Crest Tile Fixing Clip
**Planum Concrete and Duo Ref: 409/202

Double Roman Ref: 409/001. Double Pantile Ref: 409/002

Angled Ridge Fixing Screw

Stainless Steel Screw 4.5 x 60mm with a neoprene washer



Tile Fixing Screw

Stainless Steel Screw 4.5 x 45mm with a neoprene washer

Double Pantile (Mansard tiles are made to order)



Standard Tile

Variable Gauge: ~ 314 - 345 mm* Covering Width: ~ 300 mm Length: ~ 420 mm Width: ~ 332 mm Weight: ~ 4.4 kg Coverage: ~ 9.7 per m²



Double Roll (left hand verge finishing tile)

Length: ~ 420 mm Variable Gauge: ~ 314 - 345 mm*
Width: ~ 332 mm Covering Width: ~ 332 mm Weight: ~ 4.8 kg



Half tile (right hand only)

Length: ~ 420 mm Variable Gauge: ~ 314 - 345 mm* Width: ~ 182 mm Covering Width: ~ 150 mm Weight: ~ 2.7 kg



Left Hand Cloaked Verge

Length: ~ 420 mm Head Lap: ~ 90 to 110 mm Width: ~ 332 mm Covering Width: ~ 302 mm Weight: ~ 7.3 kg



Right Hand Cloaked Verge

Length: ~ 420 mm Head Lap: ~ 90 to 110 mm Width: ~ 332 mm Covering Width: ~ 270 mm Covering Width: ~ 270 mm Weight: ~ 7.3 kg



External Mansard Tile

Width ~ 332 mm. Covering Width ~ 300 mm. Lengths / covering length> is made to measure

Width ~ 182 mm. Covering Width ~ 150 mm.



Lengths / covering length> is made to measure.

External Mansard Tile Left Hand Cloaked Verge Head lap 90 to 110 mm.
Width ~ 332 mm. Covering Width ~ 302 mm.
Lengths / covering length> is made to measure.

Half External Mansard Tile



External Mansard Tile Right Hand Cloaked Verge

Head lap 90 to 110 mm. Width ~ 332 mm. Covering Width ~ 270 mm. Lengths / covering length> is made to measure.



Internal Mansard Tile Width ~ 332 mm. Covering Width ~ 300 mm.

Lengths / covering length> is custom made. Half Internal Mansard Tile



Width ~ 182 mm. Covering Width ~ 150 mm. Lengths / covering length> is custom made.



Head lap 90 to 110 mm. Width ~ 332 mm. Covering Width ~ 302 mm

Lengths / covering length> is made to measure



Internal Mansard Tile Right Hand Cloaked Verge

Covering Length: ~ 450 mm

Covering Width: ~ 210 mm

Covering Length: ~ 430 mm

Covering Width: ~ 210 mm

Covering Length: ~ 340 mm

Covering Width: ~ 210 mm

Covering Length: ~ 450 mm Covering Width: ~ 210 mm

Covering Length: ~ 430 mm

Covering Width: ~ 210 mm

Coverage: ~ 2.5 per lin.m

Coverage: ~ 2.2 per lin.m

Coverage: ~ 2.2 per lin.m

Head lap 90 to 110 mm. Width ~ 332 mm. Covering Width ~ 270 mm. Lengths / covering length> is made to measure

Ridge Tiles and Components Uni Ridge

Length: ~ 450 mm

Width: ~ 250 mm

Uni Block End

Length: ~ 450 mm

Uni Hip Starter

Length: ~ 375 mm

Angled Ridge

Length: ~ 450 mm

Angled Block End

Width: ~ 250 mm

Weight: ~ 4.3 kg

Length: ~ 450 mm

Weight: ~ 5.6 kg

Weight: ~ 4.8 kg

'All sizes and weights are approx. Tolerances according to DIN EN 1304.

Covering sizes are to be determined on site. Subject to technical changes.

Weight: ~ 4.5 kg

Weight: ~ 5.5 kg

Weight: ~ 4.2 kg



See our bespoke fittings and special tiles for "Planum Concrete, Double Pantile & Double Roman.

Double Roman (Mansard tiles are made to order)

Covering Length: ~ 314 - 345 mm* Covering Width: ~ 300 mm

Covering Length: ~ 314 - 345 mm* Covering Width: ~ 340 mm

Variable Gauge: ~ 314 - 345 mm*

Covering Width: ~ 150 mm

Head Lap: ~ 90 to 110 mm

Covering Width: ~ 310 mm

Covering Width: ~ 270 mm

Coverage: ~ 9.7 per m²

Double Roll (left hand verge finishing tile)

Standard Tile

Length: ~ 420 mm Width: ~ 340 mm

Weight: ~ 4.4 kg

Length: ~ 420 mm Width: ~ 340 mm

Length: ~ 420 mm Width: ~ 190 mm

Length: ~ 420 mm Width: ~ 340 mm

Weight: ~ 7.0 kg

Weight: ~ 7.0 kg

Weight: ~ 2.7 kg

Half tile (right hand only)

Left Hand Cloaked Verge

Right Hand Cloaked Verge Length: ~ 420 mm Head Lap: ~ 90 to 110 mm Width: ~ 340 mm Covering Width: ~ 270 mm

External Mansard Tile

Half External Mansard Tile

Head lap 90 to 110 mm. Width ~ 340 mm. Covering Width ~ 310 mm.

Lengths / covering length> is made to measure

Head lap 90 to 110 mm.
Width ~ 340 mm. Covering Width ~ 270 mm.
Lengths / covering length> is made to measure.

Half Internal Mansard Tile

Head lap 90 to 110 mm. Width ~ 340 mm. Covering Width ~ 310 mm. Lengths / covering length> is made to measure.

Head lap 90 to 110 mm. Width ~ 340 mm. Covering Width ~ 270 mm.

Lengths / covering length> is made to measure.

Width ~ 340 mm. Covering Width ~ 300 mm.

Width ~ 190 mm. Covering Width ~ 150 mm.

Lengths / covering length> is made to measure.

Internal Mansard Tile Left Hand Cloaked Verge

Internal Mansard Tile Right Hand Cloaked Verge

Lengths / covering length> is made to measure.

Internal Mansard Tile

Width ~ 340 mm. Covering Width ~ 300 mm. Lengths / covering length> is made to measure.

Width ~ 190 mm. Covering Width ~ 150 mm.

Lengths / covering length> is made to measure

External Mansard Tile Left Hand Cloaked Verge

External Mansard Tile Right Hand Cloaked Verge

Weight: ~ 4.8 kg

(Please note Mansard tiles are made to order) for further details please call us on 01375 397140

Tapered Starter Ridge

Covering Length: ~ 380 mm Covering Width: ~ 190 mm Weight: ~ 6.6 kg



Tapered End Ridge

Covering Length: ~ 430 mm Weight: ~ 6.6 kg Covering Width: ~ 190 mm



Tapered Hip Starter Ridge

Length: ~ 450 mm Covering Length: ~ 400 mm Covering Width: ~ 185 mm Weight: ~ 4.7 kg



3 Way Hip Junction

Roof Vent Tile (6.500 mm²)

Weight: ~ 4.8 kg



Available in all profiles and colours.

Roof space ventilation or mechanical extraction. Weight: As per tile profile

Nelskamp as authorized licensee of the owner allowed to use the mark PLANUM for its concrete product.



A quick and easy to fit system that works seamlessly with the McCann Planum flat concrete roof tiles offering a state of the art solution on the completed roof





The Aesthetic Energy System

Nelskamp is one of Europe's market leaders in clay and concrete technology with over 85 years in quality manufacturing standards.

They have designed a fully integrated Photovoltaic system for the roofing industry using standard roof battens. The Planum PV modules are simple to install with only 3 screws and are aesthetically included in the tiled roof.

The innovative McCann Planum PV modules have been designed specially to meet the multiple demands of the housing sector, with its smooth appearance ensuring that kerbside appeal is not compromised, and satisfies the requirements of the Code for Sustainable Homes.

The solution that is offered to generate electricity in a simple and aesthetic way is now available with the integrated PV modules that are processed in the horizontal tile row instead of 5 Planum flat roof tiles. These can be placed just as easily as the roof tiles themselves, and are installed at a distance from the roof boarding for optimum ventilation. This system is both watertight and stormproof.



Advantages of the Planum PV module:

- Modules interlock with the Planum roof tile
- Delivered as a ready to install unit
- Hanging nib and side interlock for swift, easy and secure laying
- Only 3 screws per module
- 15mm variable cover length
- ca. 5.3 m² per kWp
- ca. 188 Wp/m²
- Product guarantee: 10 years
- Performance guarantee: 10 years 90 % of rated performance 25 years 80 % of rated performance

Technical data	Planum PV
Module performance	93 Wp
Rated working current (lmp)	9.17 A
No-load working voltage (Voc)	12.25 V
Short circuit current (Isc)	9.63 A
Maximum voltage (Vmp)	10.14 V
Maximum tested system voltage	1000 V
Recommended system voltage	up to ca. 600 V
Temperature coeffizient (Voc)	- 0.30 %/°C
Temperature coeffizient (Isc)	+0.06 %/°C
Temperature coeffizient (Pmpp)	- 0.39 %/°C
Hail resistance	according to IEC 61215 + IEC 61730
Cell efficiency	22.1%
Module weight	8.5 kg
Module measures	cover width 5 tiles ca. 1500mm cover length 325 mm - 340 mm
Min. roof pitch	≥ 25° (20 - 24° on request, half bond tiling recommended)
Plugs	MC4
Module cable	2 x 4.0 mm² je 550 mm long
Min. counter batten height/rear ventilation	25 mm

STC: Intensity of radiation 1.000 W/m², module temperature 25 °C, airmasses = 1.5 January 2023 · technical information subject to change.

*As per European trademark Nr,7287956. filed on 2 October 2008, the Trademark PLANUM belongs to La Escandella. It is Dachziegeiwerke Nelskamp as authorized licensee of the owner allowed to use the mark PLANUM for its concrete product.



In accordance with BS 5534:2014.

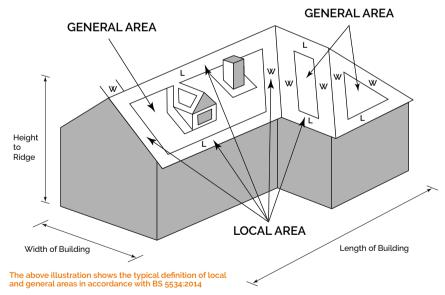


McCann Roof Tile Fixing Specification Guide

The McCann roofing team have put together a typical roofing tile specification to help you understand the terminology and process. The drawing (below) shows the typical definition of local and general areas in accordance with BS 5534:2014.

Since 2014, it has been a requirement of BS 5534: the British Standard Code of practice for slating and tiling, that all single lap roof tiles are mechanically fixed; It is no longer acceptable to have un-fixed tiles on any roof.

All tiles must be fixed. As a minimum, this means that all tiles must be nailed. In addition, a fixing calculation should be run to determine if any extra fixings, such as clips, are required. This will depend on the shape, size, exposure and location of the building. For further information on roof tile fixing specifications contact your area sales manager.



L = 0.1x Length or 0.2 x Building Height whichever is the smaller W = 0.1x Width or 0.2 x Building Height whichever is the smaller

Building Height	9.20m
Building Width	9.00m
Building Length	19.00m
W	0.90m - 3 tiles wide
L	1.84m - 3 tiles high

Notes

Nails for fixing tiles must be either: Aluminium, copper or stainless steel in accordance with BS5534:2014 - 4.12.1. Galvanised tile nails are not acceptable Air Permeable underlays are defined as having not less than 20 m3/m2.h air permeability, measured at 50 Pa.

Fixing Requirements

- Local area of roof Every tile clipped (see illustration for roof area definition opposite)
- General area of roof Each tile nailed once

 (right hand noil hale, see illustration for roof area definition appeals).
- (right hand nail hole see illustration for roof area definition opposite)

 Perimeter requirements
 - BS5534:2014*A2:2018 Clause 5.3.6.3
 All tiles in the eave course, top course, verges, tiles adjacent to hips, valleys and abutments.

valleys and abutments.

Must be fixed twice on all roofs.

- All cut tiles at hips and valleys should be secured with cut tile clip.

 Site altitude 18.9m/s
- Basic wind velocity

Using the latest VelVenti Software. wind speeds are calculated according to BS 6399-2, EN 1991-1-4 with UK and Irish national annexes and ASCE 7-10.

- Vb= Vbmap x Calt x Cdir x Cseason x Cprob 22.7m/s
- Wind speed (V_{bmap}) 22.2m/s
- Altitude factor (C_{alt}) 1.02
- Direction factor (Cdi) 1.00
- Seasonal factor (C_{season}) 1.00
- > Probability factor (Cprob) 1.00
- Basic velocity pressure
 Qb = 0.613 x Vb² 0.32kN/m²
- Orography factor C_o(Z) 1.00
- Exposure factor C_e(z) 2.27
- Correction factor Ce,T 1.00
- Site Exposure

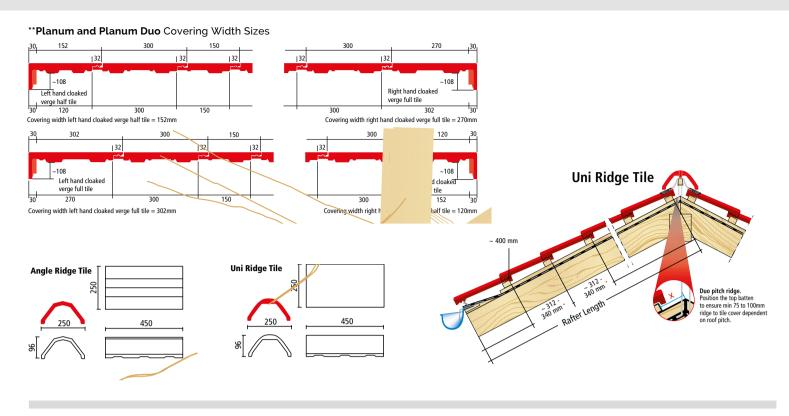
National Annex Method - Effective gust dynamic pressures for: **TA 26452 03862**

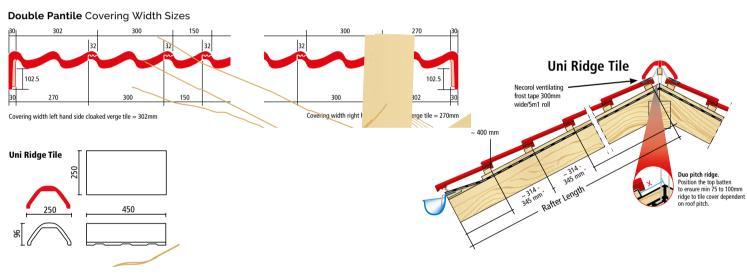
- Distance to sea, worst gust speed 279.3Km
- Distance in town 0.0Km
- Peak velocity pressure qp 0.72kN/m²
- Wind loads (Duo pitched roof) Pitch 40 degrees
- > Tile type Crest Planum
- > Roof substrate

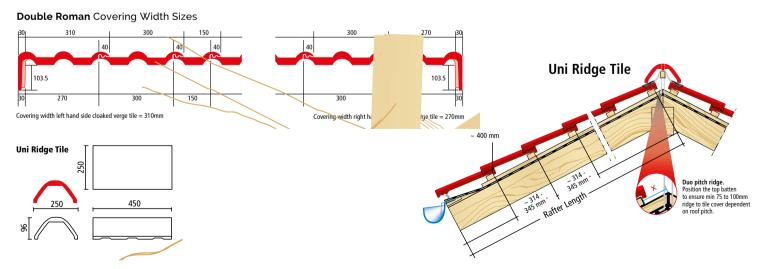
Air-impermeable underlay over rafters or Air-Permeable Underlay Air Permeable underlays are defined as having not less than 20 m3/m2.h air permeability, measured at 50 Pa.

	Local area	General area
Pressure difference coefficient ^C pt.net	-0.78	-0.3
Wind uplift force Ft (N)	-77.0	-29.6

These calculations have been carried out in accordance with the requirements of NA to BS EN 1991-1-7:2006+12:2014 Eurocode 1. Actions on structures Part 1-4: and BS 55;34 Slating and tiling for pitched roofs and vertical cladding – Code of practice. Please note the information on this fixing specification page is a guide only. McCann Roofing Products Ltd are not responsible for the laying and fixing of roof tiles on roofing projects.







^{&#}x27;These dimensions are a guide only and it is the customers responsibility to ensure that all the information is correct.

^{**}As per European trademark Nr,7287956, filed on 2 October 2008, the Trademark PLANUM belongs to La Escandella. It is Dachziegelwerke Nelskamp as authorized licensee of the owner allowed to use the mark PLANUM for its concrete product.

Technical Support



Need help with your roof? Please contact our team of

Customer **Service**



Telephone: 01375 397 140 Opening times: Mon - Fri: 8.00am to 5.00pm

Nelskamp Guarantee



Complete peace of mind with our 30 year guarantee

McCANN ROOFING **PRODUCTS**

COVERING THE UK

IN HIGH-QUALITY

CLAY, CONCRETE

AND SLATE

ROOF TILES



- > Excellent lead times
- > Great choice of profiles and colours
- > Large range of accessories
- > Engineered to fit quickly and easily
- > High-quality robust materials
- > Free technical support
- > 30 year manufacturer's guarantee





mccannroofingproducts.com



mccannroofingproducts.com



Roofscaping at its best

For more information on our **roofing tiles** or to order a FREE tile sample contact the McCann team today.